

30" FREEZER COLUMN WITH INTEGRATED ICE MAKER

TR-30FRZ-R/L-SS-IM-C

TR-30FRZ-R-SS-IM-C (Right hinged, integrated ice maker)
TR-30FRZ-L-SS-IM-C (Left hinged, integrated ice maker)

FEATURES

- Environmentally friendly R600a refrigerant
- Balanced, forced-air refrigeration system enables proper airflow and even temperature throughout to keep food fresh.
- Industry exclusive, 300-series stainless steel interior and exterior.
- All stainless steel, beautifully crafted proud hinges pass True's rigorous one million door opening test.
- Beautifully crafted solid stainless steel door with 120° stayopen feature and ergonomically designed, robust, tubular handle.
- Built-in Ice Maker produces up to 3lbs./day of prism shaped ice with 5 lbs. storage capacity.
- Ramp-up, showcase interior LED lighting provides amazing illumination throughout.
- Intuitive True Precision® Control and readout provides digital accuracy and easy operation.
- Temperature as low as -4°F.

ORGANIZATION

- 3 adjustable/removable electro-polished stainless steel wire shelves.
- 1 fixed electro-polished stainless steel wire shelves.
- 3 full-extension, soft-close wire bins.

BUILD YOUR TRUE

Customize your True with a variety of finish and hardware options at **true-residential.com/custom**.













SPECIFICATIONS

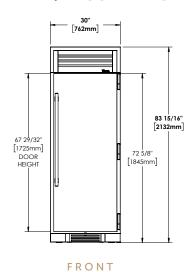
Dimensions (w x h x d)	30" x 84" x 24"	
Cutout Dimensions (w x h x d) Flush Opening Standard Opening	30¼" x 84¼" x 26" 29¾" x 84" x 24"	
Capacity (cu. ft.)	15.1	
Temperature Range	-4°F — 4°F	
Water Supply	¼" O.D. braided stainless steel or PEX tubing (¼" O.D. lines and fittings not included). Note: Copper line is not recommended.	
Flow Rate (gpm/lpm)	0.5 / 1.89	
Operating Pressure psi (kPa)	30 (207) — 100 (689)	
Incoming Water Temperature	33 – 100°F (0.6 – 38°C)	
Weight (lbs.)	515	
Voltage	115/60/1 (15/60/1 NEMA-5-15R	
Amps	3.2	
Annual Energy Consumption (kwh)	413	
Power Cord Length (ft.)	9	
Energy Star Rated	Yes	

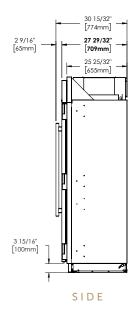
2001 East Terra Lane I O'Fallon, MO 63366-4434 | p636.240.2400 | f636.272.7546 | true-residential.com | info@true-residential.co

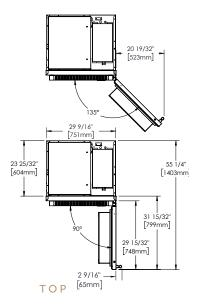


30" FREEZER COLUMN WITH INTEGRATED ICE MAKER

TR-30FRZ-R/L-SS-IM-C







OPENING DIMENSIONS

FLUSH OPENING

WIDTH	HEIGHT	DEPTH				
30¼"	841/4"	26"				
STANDARD OPENING						

WIDTH	HEIGHT	DEPTH
29¾"	84"	24"

BACK | Stand | Stand

MODEL OPTIONS

MODEL	FINISH
TR-30FRZ-R-SS-IM-C	Stainless solid door, right-hinged, integrated ice maker
TR-30FRZ-L-SS-IM-C	Stainless solid door, left-hinged, integrated ice maker

ACCESSORIES (OPTIONAL)

Joining kit		
Side panel(s)		
Full size anti-condensation	pad	

WARRANTY

3 year full (parts & labor)

6 year sealed system (parts & labor)

7—12 year (parts only — sealed system on registered products)

2001 East Terra Lane I O'Fallon, MO 63366-4434 In 636.240.2400 I f 636.272.7546 I true-residential.com I info@true-residential.com