

48" SIDE BY SIDE REFRIGERATOR WITH STAINLESS GLASS DOOR

TR-48SBS-SG-C

FEATURES

- Environmentally friendly R600a refrigerant
- Balanced, forced-air refrigeration system enables proper airflow and even temperature throughout to keep food fresh.
- Industry exclusive, 300-series stainless steel interior and exterior.
- All stainless steel, beautifully crafted proud hinges pass True's rigorous one million door opening test.
- Beautifully crafted glass door with stainless steel frame, 120° stay-open feature and ergonomically designed, robust, tubular handles.
- Built-in Ice Maker produces up to 3lbs./day of prism shaped ice with 5 lbs. storage capacity.
- Ramp-up, showcase interior LED lighting provides amazing illumination throughout.
- Intuitive True Precision[®] Control and readout provides digital accuracy and easy operation.
- Dual evaporator and dual compressor enables dedicated cooling systems for each zone.

ORGANIZATION

Refrigerator

- 3 adjustable/removable full-depth stainless steel encapsulated glass shelves.
- 1 fixed stainless steel encapsulated glass shelf.
- 3 full-extension, soft-close drawer bins with polycarbonate fronts and integrated handles.

Freezer

- 3 adjustable/removable electropolished stainless steel wire shelves.
- 1 fixed electropolished stainless steel wire shelf.
- 3 full-extension, soft-close wire bins.
- Built-in Ice Maker.

BUILD YOUR TRUE

Customize your True with a variety of finish and hardware options at **true-residential.com/custom**.





SPECIFICATIONS

Dimensions (w x h x d)	48" x 84" x 24"
Cutout Dimensions (w x h x d) Flush Opening Standard Opening	48¼" x 84¼" x 26" 47¾" x 84" x 24"
Capacity (cu. ft.) – Refrigerator Capacity (cu. ft.) – Freezer	21.3 8.8
Temperature. Range — Refrigerator Temperature. Range — Freezer	33°F - 42°F -4°F - 4°F
Water Supply	¼" O.D. braided stainless steel or PEX tubing (¼" O.D. lines and fittings not included). Note: Copper line is not recommended.
Flow Rate (gpm/lpm)	0.5 / 1.89
Operating Pressure psi (kPa)	30 (207) – 100 (689)
Incoming Water Temperature	33 - 100°F (0.6 - 38°C)
Weight (lbs.)	820
Voltage	115/60/1 115/60/1 Nema-5-15r
Amps	5.2
Annual Energy Consumption (kwh)	604
Refrigerant Type	r600a
Power Cord Length (ft.)	9
Energy Star Rated	No

2001 East Terra Lane | O'Fallon, MO 63366-4434 | p 636.240.2400 | f 636.272.7546 | true-residential.com | info@true-residential.com

Specifications subject to change without notice.



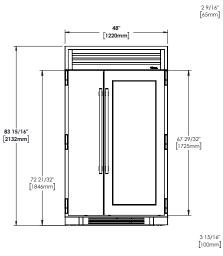
48" SIDE BY SIDE REFRIGERATOR WITH STAINLESS GLASS DOOF

30 15/32" [774mm] 27 29/32" [709mm]

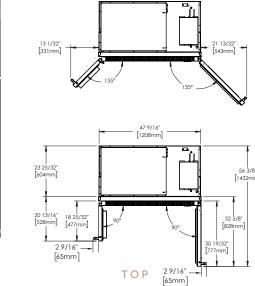
> 25 25/32" [655mm]

SIDE

TR-48SBS-SG-C



FRONT



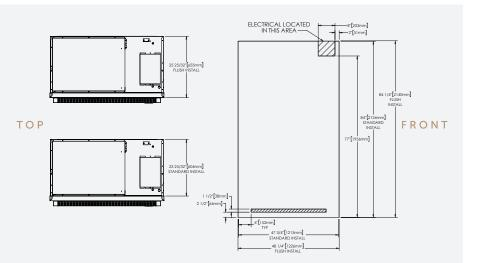
OPENING DIMENSIONS

FLUSH OPENING

WIDTH	HEIGHT	DEPTH
48¼"	84 ¼"	26"

STANDARD OPENING

WIDTH	HEIGHT	DEPTH
• • • • • • • • • • • •		
47 3⁄4"	84"	24"



MODEL OPTIONS

MODEL	FINISH
•••••	
TR-48SBS-SG-C	Stainless glass door
TR-48SBS-SS-C	Stainless solid door

ACCESSORIES (OPTIONAL)

 Sio	 do	° n		10	•	°	•	 	 	•		 •	•	• •	 •	•	•	• •		•		• •	•	 •		•	•	• •	•	 • •	 	•	•	•	• •	
• •						•	•	 	 						 •		•		-				•				•		•		 		•	•		
 Joi · ·	ini	in {	g	ki	ts	-	•	 	 								•			•	0										 					
						•	•	 		•																										

WARRANTY

3 year full (parts & labor)

6 year sealed system (parts & labor)

7–12 year (parts only – sealed system on registered products)

2001 East Terra Lane | 0'Fallon, M0 63366-4434 | p636.240.2400 | f636.272.7546 | true-residential.com | info@true-residential.com

Specifications subject to change without notice.